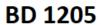
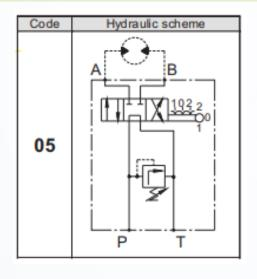
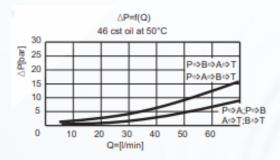
HYDRAULIC MOTOR BLOCKS TYPE BD





CHARACTERISTICS FEATURES



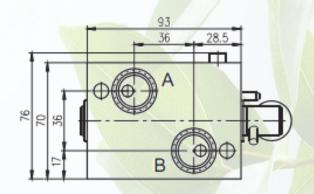


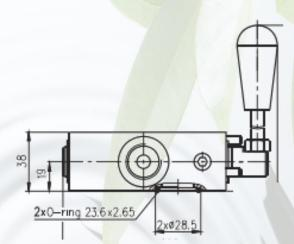
Time	Nom. flow rate	P _{max} .	Port threads G
Type	L∕min	bar	-

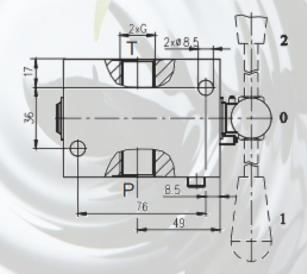
70

250

G1/2 - DIN 3852









BD

1205 . /.. .